ALAMEDA COUNTY

Social Services Agency





Our Mission

To promote the economic and social well-being of individuals, families, neighborhoods and communities.

Our agency serves one in four Alameda County residents, totaling approximately 380,000 people. We work collectively and in partnership with over 150 organizations to serve the needs of the community.

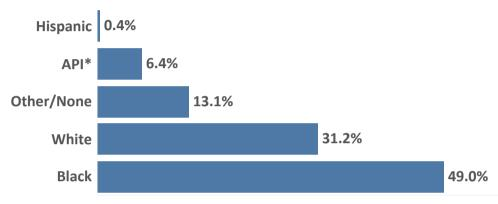


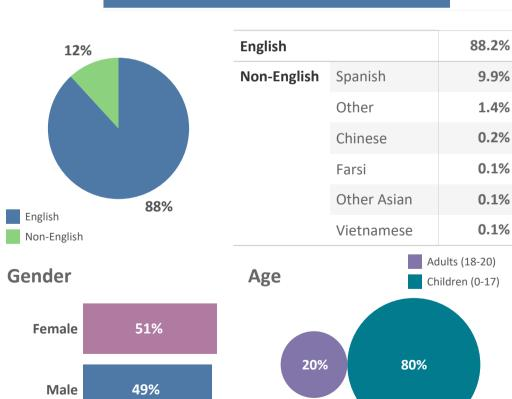


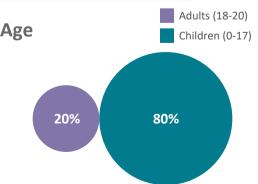
Data in this report represent estimates of service delivery units and summary counts. All the service delivery units speak to efforts made in December 2019 unless otherwise specified. Actual counts may vary from 0% to 5% from similarly published reports.



Ethnicity and Language

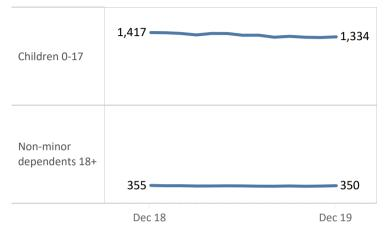




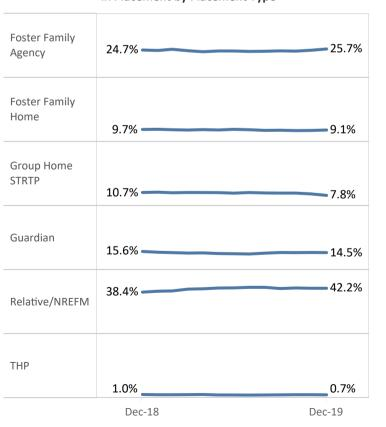


Child Welfare (CW) provides services to improve the lives of children and families in Alameda County by serving children and youth who have experienced, or are at risk of experiencing, abuse or neglect.

Child Welfare Children and Non-Minor Dependent Youth in Cases



Child Welfare Children 0 - 17 in Placement by Placement Type



Child Welfare Children and Non-Minor **Dependents in Out-Of-Home Placements**



AB 12: Child Welfare Non-Minor Dependent Youth 18+ in Placement by Placement Type

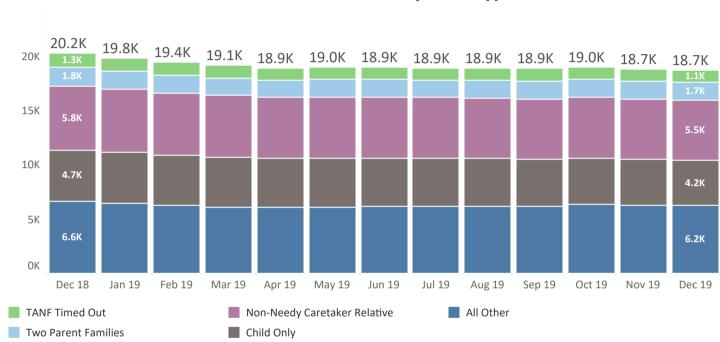
Foster Family Agency	7.8% ———	5.6	%
Foster Family Home	1.9%	1.6	%
Group Home STRTP	6.8%	3.9	%
Guardian	5.2%	7.2	%
Relative/NREFM	2.6%	3.6	%
SILP	30.7%	30.	9%
THP	45.0%	47.	0%
	Dec-18	Dec-19	

Definitions of terms appear on the last page *Asian/Pacific Islander



The California Work Opportunity and Responsibility to Kids (CalWORKs) Program provides time-limited cash aid, employment assistance and employment support services to eligible adults with children. Welfare to Work (WTW) is the mandatory employment and training program for CalWORKs adults. Clients must register for WTW unless exempted for a condition that prevents them from working.

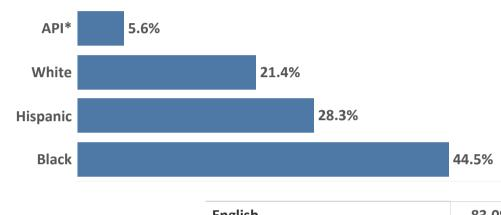
CalWORKs Individuals by Case Type




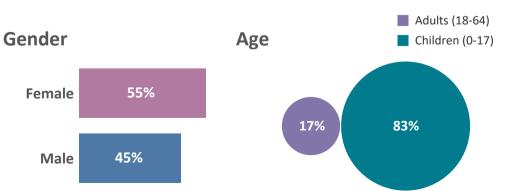
Welfare to Work Individuals



Ethnicity and Language

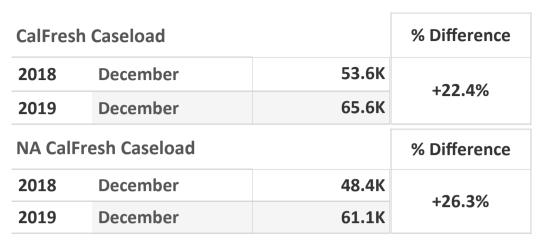




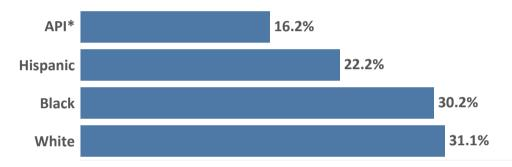



Data in this report represent estimates of service delivery units and summary counts. Actual counts may vary from 0% to 5% from similarly published reports.

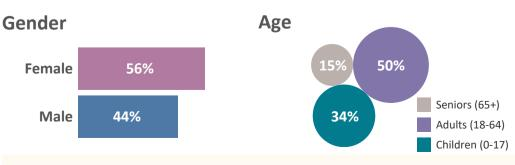
Definitions of terms appear on the last page *Asian/Pacific Islander



Ethnicity and Language

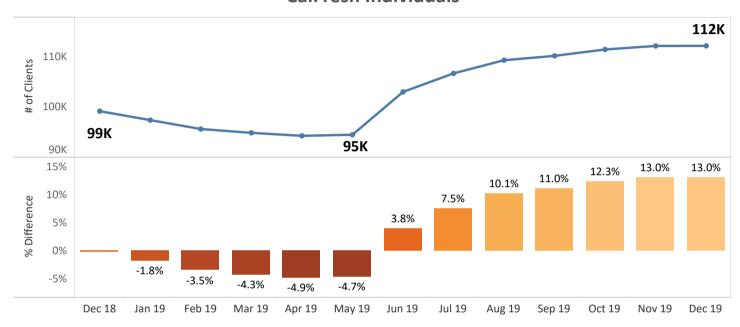




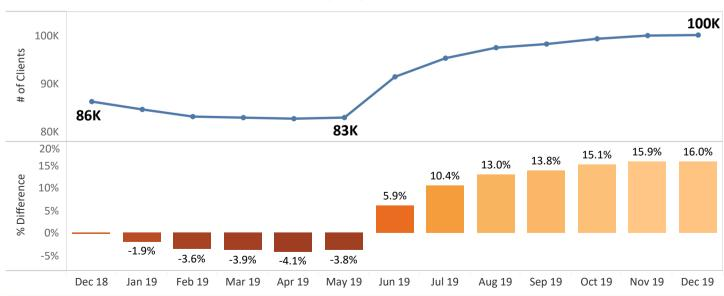


CalFresh (formerly known as Food Stamps) is California's version of the federal Supplemental Nutrition Assistance Program (SNAP). The CalFresh program helps to improve the health and well-being of qualified households and individuals by providing them a means to meet their nutritional needs.

CalFresh Individuals

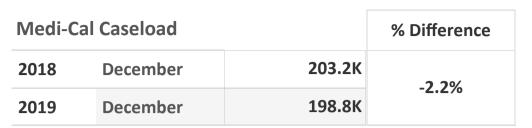


Non-Assistance (NA) CalFresh Individuals



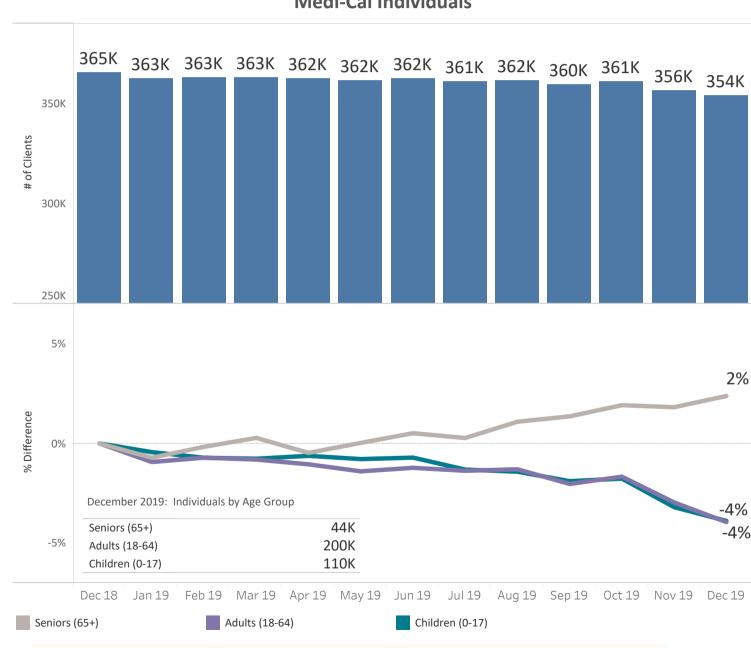
% change/difference is calculated relative to the first month in the observed year.

Data in this report represent estimates of service delivery units and summary counts. Actual counts may vary from 0% to 5% from similarly published reports.



Medi-Cal is a public health insurance program which provides needed health care services for low-income individuals including families with children, seniors, persons with disabilities, foster care, pregnant women, and low income people with specific diseases such as tuberculosis, breast cancer, or HIV/AIDS. Medi-Cal is financed equally by the state and federal government

Medi-Cal Individuals

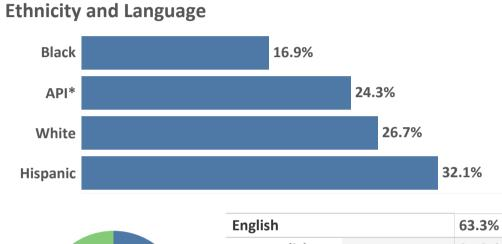


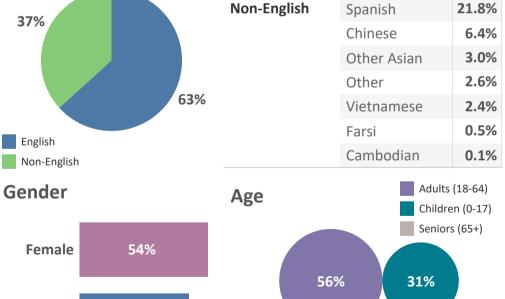


Definitions of terms appear on the last page *Asian/Pacific Islander

Male

46%





Data in this report represent estimates of service delivery units and summary counts. Actual counts may vary from 0% to 5% from similarly published reports. Reported numbers and percents shown here correspond to Medi-Cal clients enrolled by SSA.

13%

7.3%

93%

62%

38%

10.2%

Ethnicity and Language

API*

Hispanic

White

Black

Non-English

Female

Male

Gender

7%



English

Age

Non-English

31.3%

Other Asian

Other

Spanish

Chinese

Farsi

94%

Vietnamese

Cambodian

50.7%

93.4%

1.5%

1.6%

1.8%

0.8%

0.7%

0.2%

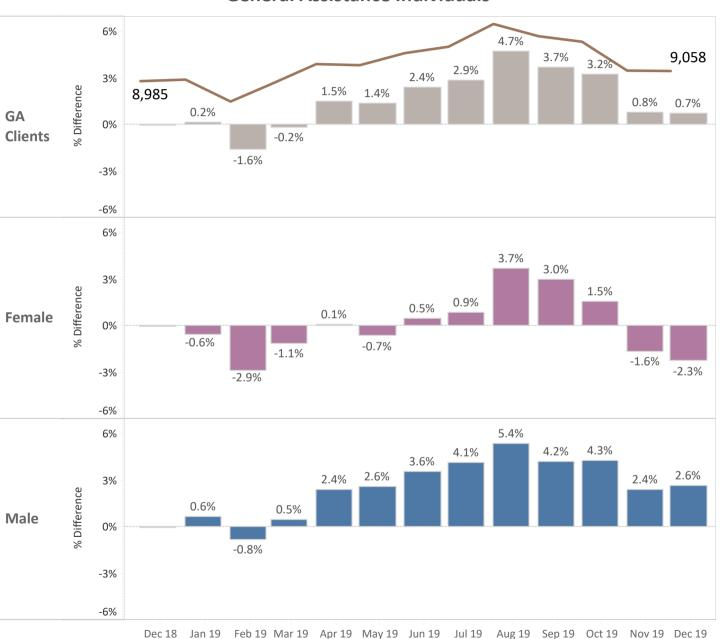
0.1%

Adults (18-64)

Seniors (65+)

General Assistance (GA) provides cash aid to indigent adults and emancipated minors who are legal residents of Alameda County and who have no other means of support.

General Assistance Individuals



% change/difference is calculated relative to the first month in the observed year.

Data in this report represent estimates of service delivery units and summary counts. Actual counts may vary from 0% to 5% from similarly published reports.

Definitions of terms appear on the last page *Asian/Pacific Islander

Page 5

Ethnicity and Language

Other/Unknown

34%

English

Gender

Female

Male

Undefined

Non-English

Hispanic 1.3%

API*

Black

White

Page 6



6.8%

English

Age

19%

Adults (18-64)

Seniors (65+)

Non-English

14.9%

33.2%

Other

Spanish

Chinese

Other Asian

81%

43.4%

65.5%

27.7%

3.4%

1.7%

1.7%

Alameda County Division of Adult Protection (DAP) consists of Adult Protective Services (APS), Office of the Public Guardian-Conservator (PG/PC), and the Public Administrator's Office (PA). Together these programs provide a continuum of services that form a safety net for vulnerable adults.



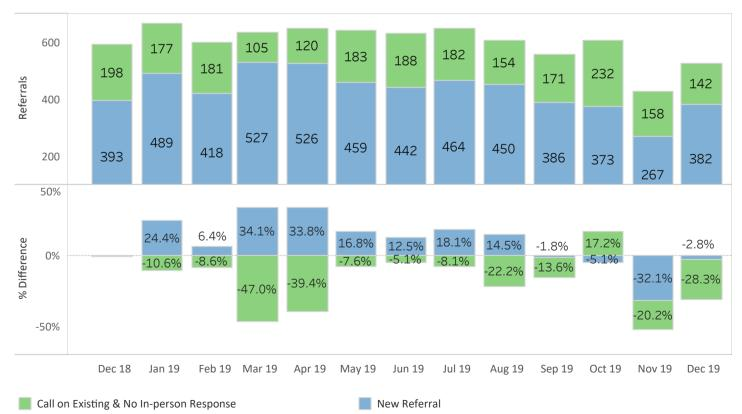
% change/difference is calculated relative to the first month in the observed year.

Definitions of terms appear on the last page

*Asian/Pacific Islander



APS Referrals



Data in this report represent estimates of service delivery units and summary counts. Actual counts may vary from 0% to 5% from similarly published reports.

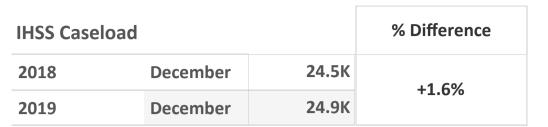
66%

53%

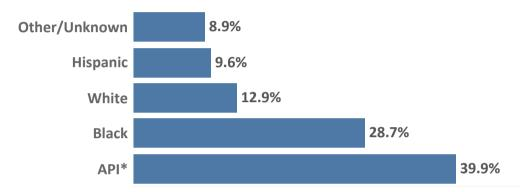
42%


5%

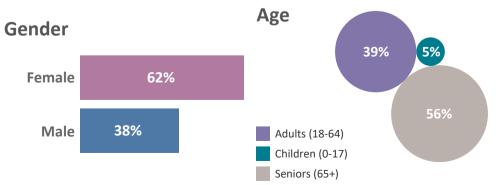
In-Home Supportive Services



Ethnicity and Language



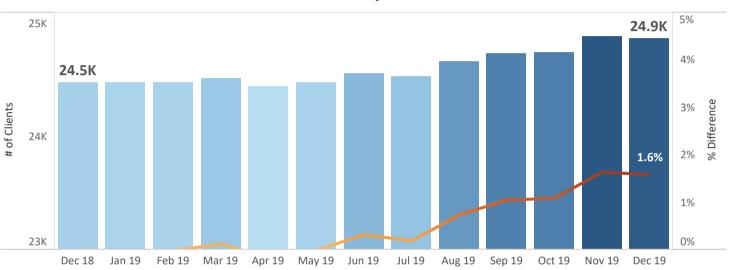




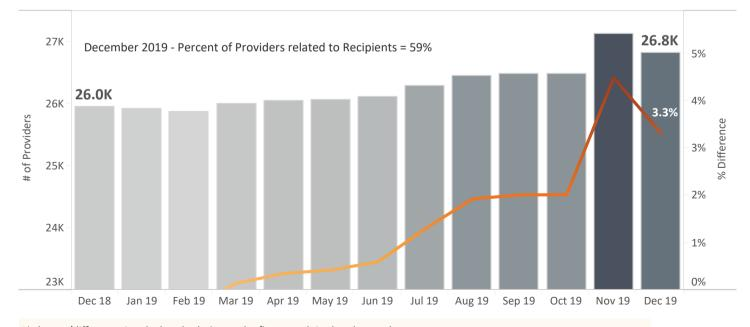
Data in this report represent estimates of service delivery units and summary counts. Actual counts may vary from 0% to 5% from similarly published reports.

IHSS provides in-home care for the elderly and persons with disabilities to support them in their own homes and communities, rather than placing them in more restrictive and expensive institutional care settings.

IHSS Recipients



IHSS Providers



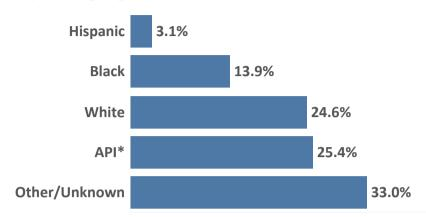
% change/difference is calculated relative to the first month in the observed year.

Definitions of terms appear on the last page

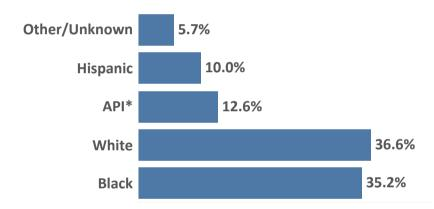
*Asian/Pacific Islander

Area Agency on Aging

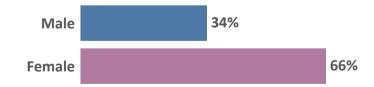
Ethnicity - Congregate Meals



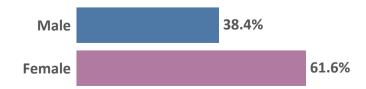
Ethnicity - Home Delivered Meals



Gender - Congregate Meals



Gender - Home Delivered Meals



The Alameda County Area Agency on Aging (AAA) prevents isolation, premature institutionalization, abuse, and negative health outcomes for seniors. In partnership with County-based adult services programs and a wide network of community-based organizations, the AAA provides a continuum of care that is both responsive to seniors' needs and flexible in design.

Access to Nutritious Food

Congregate and home delivered meals are provided to Alameda County seniors who cannot prepare or obtain nutritionally adequate meals for themselves. These meals assist clients in maintaining a nutritious diet.

Total Individuals Served: 3,931



Total Meals Served: 55,471



Demographics by Program - Individuals

		Medi	-Cal	CalFı	esh	CalWORKs General Assistance		IHSS		APS (New Cases)		Child Welfare (Placement)		Child Welfare (All Cases)			
Total Persons		353,815	100.0%	112,071	100.0%	18,938	100.0%	9,058	100.0%	24,872	100.0%	235	100.0%	1,162	100.0%	1,684	100.0%
Seniors (65+)	Female	26,521	7.5%	10,390	9.3%	0	0.0%	331	3.7%	9,555	38.4%	103	43.8%	0	0.0%	0	0.0%
	Male	17,917	5.1%	6,834	6.1%	3	0.0%	190	2.1%	4,325	17.4%	73	31.1%	0	0.0%	0	0.0%
	Undefined	2	0.0%	0	0.0%	0	0.0%	0	0.0%	0	0.0%	14	6.0%	0	0.0%	0	0.0%
	Female	110,527	31.2%	33,391	29.8%	2,600	13.7%	3,089	34.1%	5,579	22.4%	21	8.9%	189	16.3%	213	12.6%
Adults (18-64)	Male	89,265	25.2%	23,074	20.6%	649	3.4%	5,448	60.1%	4,207	16.9%	24	10.2%	113	9.7%	137	8.1%
	Undefined	5	0.0%	3	0.0%	0	0.0%	0	0.0%	0	0.0%	0	0.0%	0	0.0%	0	0.0%
	Female	53,847	15.2%	18,977	16.9%	7,906	41.7%	0	0.0%	392	1.6%	0	0.0%	392	33.7%	645	38.3%
Children (0-17)	Male	55,729	15.8%	19,402	17.3%	7,780	41.1%	0	0.0%	814	3.3%	0	0.0%	468	40.3%	687	40.8%
	Undefined	2	0.0%	0	0.0%	0	0.0%	0	0.0%	0	0.0%	0	0.0%	0	0.0%	2	0.1%
Ethnicity		353,815	100.0%	112,071	100.0%	18,938	100.0%	9,058	100.0%	24,872	100.0%	235	100.0%	1,162	100.0%	1,684	100.0%
API*		85,588	24.2%	18,198	16.2%	1,052	5.6%	657	7.3%	9,917	39.9%	16	6.8%	69	5.9%	106	6.3%
Black		59,728	16.9%	33,803	30.2%	8,419	44.5%	4,595	50.7%	7,138	28.7%	35	14.9%	602	51.8%	814	48.3%
Hispanic		113,351	32.0%	24,878	22.2%	5,362	28.3%	920	10.2%	2,386	9.6%	3	1.3%	5	0.4%	6	0.4%
Native America	n	866	0.2%	333	0.3%	51	0.3%	47	0.5%	60	0.2%	1	0.4%	11	0.9%	18	1.1%
White		94,111	26.6%	34,852	31.1%	4,054	21.4%	2,837	31.3%	3,208	12.9%	78	33.2%	345	29.7%	519	30.8%
Other		171	0.0%	7	0.0%	0	0.0%	2	0.0%	2,163	8.7%	102	43.4%	130	11.2%	221	13.1%
Language		353,815	100.0%	112,071	100.0%	18,938	100.0%	9,058	100.0%	24,872	100.0%	235	100.0%	1,162	100.0%	1,684	100.0%
English		223,881	63.3%	83,750	74.7%	15,726	83.0%	8,460	93.4%	13,573	54.6%	154	65.5%	1,047	90.1%	1,485	88.2%
Cambodian		527	0.1%	294	0.3%	16	0.1%	8	0.1%	250	1.0%	0	0.0%	0	0.0%	0	0.0%
Chinese		29,333	8.3%	7,833	7.0%	66	0.3%	172	1.9%	4,949	19.9%	4	1.7%	1	0.1%	4	0.2%
Farsi		1,666	0.5%	796	0.7%	103	0.5%	18	0.2%	983	4.0%	0	0.0%	2	0.2%	2	0.1%
Other		9,111	2.6%	2,827	2.5%	486	2.6%	142	1.6%	1,588	6.4%	65	27.7%	15	1.3%	22	1.3%
Other Asian		3,649	1.0%	852	0.8%	24	0.1%	36	0.4%	992	4.0%	4	1.7%	1	0.1%	3	0.2%
Spanish		77,185	21.8%	13,220	11.8%	2,459	13.0%	160	1.8%	1,558	6.3%	8	3.4%	95	8.2%	167	9.9%
Vietnamese		8,463	2.4%	2,499	2.2%	58	0.3%	62	0.7%	979	3.9%	0	0.0%	1	0.1%	1	0.1%

Individuals by Program and City of Residence

		Medi-	Cal CalFresh		CalWORKs		General Assistance		IHSS		Child Welfare		
Total Persons		353,815	100.0%	112,071	100.0%	18,938	100.0%	9,058	100.0%	24,872	100.0%	1,669	100.0%
North County	Alameda	12,610	3.6%	3,525	3.1%	485	2.6%	161	1.8%	931	3.7%	36	2.2%
	Albany	2,530	0.7%	574	0.5%	103	0.5%	10	0.1%	68	0.3%	5	0.3%
	Berkeley	13,145	3.7%	6,205	5.5%	516	2.7%	454	5.0%	1,257	5.1%	30	1.8%
	Emeryville	2,145	0.6%	734	0.7%	74	0.4%	62	0.7%	195	0.8%	7	0.4%
	Oakland	139,464	39.4%	55,775	49.8%	10,347	54.6%	5,653	62.4%	10,986	44.2%	412	24.7%
	Piedmont	419	0.1%	52	0.0%	2	0.0%	4	0.0%	39	0.2%	3	0.2%
Tri-City	Fremont	30,019	8.5%	6,731	6.0%	888	4.7%	437	4.8%	2,473	9.9%	63	3.8%
	Newark	8,218	2.3%	1,947	1.7%	322	1.7%	80	0.9%	592	2.4%	20	1.2%
	Union City	14,612	4.1%	3,425	3.1%	556	2.9%	136	1.5%	1,229	4.9%	29	1.7%
Central County	Castro Valley	8,471	2.4%	1,861	1.7%	260	1.4%	117	1.3%	503	2.0%	33	2.0%
	Hayward	54,536	15.4%	14,665	13.1%	2,691	14.2%	1,140	12.6%	2,943	11.8%	161	9.6%
	San Leandro	30,468	8.6%	8,522	7.6%	1,354	7.1%	371	4.1%	1,856	7.5%	105	6.3%
	San Lorenzo	6,845	1.9%	1,741	1.6%	236	1.2%	79	0.9%	424	1.7%	31	1.9%
Tri-Valley	Dublin	5,545	1.6%	1,311	1.2%	183	1.0%	41	0.5%	452	1.8%	12	0.7%
	Livermore	10,699	3.0%	2,524	2.3%	433	2.3%	178	2.0%	467	1.9%	39	2.3%
	Pleasanton	5,652	1.6%	1,058	0.9%	143	0.8%	46	0.5%	373	1.5%	16	1.0%
Other	Other	8,437	2.4%	1,421	1.3%	345	1.8%	89	1.0%	84	0.3%	667	40.0%

Definition of Terms

CalWORKs

Two Parent Families: Families with children living in the home with two non-disabled, natural or adoptive parents.

Non-Needy Caretaker Relative: Families with children living in the home whose natural or adoptive parents are ineligible or excluded from receiving assistance.

Temporary Assistance for Needy Families (TANF) Timed-Out: Families with children living in the home whose parents are ineligible to receive assistance because an adult head-of-household or spouse of a head-of-household has received federal TANF assistance for a total of 48 cumulative months.

Child-Only: Families with children living in the home whose parents are ineligible to receive assistance.

Total Clients in Welfare to Work: All active CalWORKs adults who have been registered into the Welfare to Work (WTW) program. WTW is the mandatory employment and training program for CalWORKs adults. Clients must register for WTW unless exempted for a condition that prevents them from working. Not all registered WTW clients are actively engaged in the program, as they may be scheduled for activities that have not yet begun, between activities, or non-compliant prior to sanction.

Subsidized Work and Community Experience: Includes public or private sector employment under the close supervision of the activity provider that helps provide basic job skills and can help lead to eventual unsubsidized employment.

Paying Jobs: Includes unsubsidized and subsidized, public and private sector jobs and self-employment.

CalFresh

Non-Assistance CalFresh Individuals: Client receives CalFresh assistance but does not receive a monthly cash grant under the California Work Opportunity and Responsibility to Kids (CalWORKs) program or other state-funded program.

All CalFresh Individuals: All clients receiving CalFresh.

Non-Assistance CalFresh Caseloads: Non-Assistance CalFresh recipients are those who get CalFresh each month, but do not receive a monthly cash grant under the California Work Opportunity and Responsibility to Kids (CalWORKs) program.

All CalFresh Caseloads: All cases receiving CalFresh.

Child Welfare

THP+FC: Transitional Housing Program plus Foster Care, which provides supportive housing for older teens and non-minor dependents.

Non-Minor Dependents: Youth ages 18-20 in Extended Foster Care under AB12.

SILP: Supervised Independent Living Placement.

Guardian Home: Placement with court-appointed legal guardian.

Relative/NREFM: Relative/Non-Relative Extended Family Member.

Group Home: 24-Hour staffed residential and/or treatment facility for foster youth.

Foster Family Home: County licensed foster care home.

Foster Family Agency Home: Foster home certified by a Foster Family Agency.

STRTP: Short Term Residential Treatment Program.